Welcome to the Rhi-swano-zeb-tah workbook.



Inside you'll find lots of things to work through that will help you with your reading and writing skills and build on the work you do at school.

I'm your explorer and guide, so let's get on with our exciting adventure together!

Stimulus - Where the Wild Things Are

In 1963, Maurice Sendak wrote the picture book Where the Wild Things Are. Do you know it? In the story, Max, on the night he wore his wolf suit, went on a magical journey to the land of the Wild Things and became the king of these strange creatures. Eventually, he missed home and made the journey back to his bedroom, where it all began. It's a wonderful story – you can listen to it here and see the wonderful illustrations.

Follow this link to watch the video: https://cutt.ly/6yrU67Z

In the story, there are many strange creatures that have never been seen before. As an explorer, I discover strange creatures all the time on my travels around the world. I have become expert at looking very carefully for animals as some are very good at hiding.



Get Exploring!



Here's a new creature I managed to photograph on my travels to Africa last year. It is the extremely rare Rhiswanozebtah. It is believed to contain DNA from four different animals: rhinos, swans, zebras and cheetahs – which gives it its name.

Now you know it's a mix of

rhino plus

swan plus the

o of rhino plus the start of

zebra and the end of

cheetah,

you will be able to pronounce it easily!



Credit: created using graphics from Switchzoo.com

I have written a paper about it, using my research, to help you find out more about this wonderful animal. Read on and discover the world of the Rhiswanozebtah!

You can listen to an audio version of the text here https://soundcloud.com/talkforwriting/rhi-swano-zeb-tah/s-VRW2gbiXcMY



The Rhiswanozebtah An information text by Ted Splorer

The Rhiswanozebtah is an extremely rare, flying creature from the subfamily Rhinofelinae.

Rhiswanozebtahs, although uncommon, are easy to identify, as they are a mixture of four distinct animals. They have the head of a rhino, the body of a swan and zebra and the tail of a cheetah. They have a wingspan of 2.8 metres and can grow to over 5 metres in length, which means they are the largest flying creatures since Pterodactyl dinosaurs. Additionally, their skin tends to be covered in feathers but as they get older, the zebra stripes become more prominent. Their tails are covered in fur and their heads are covered in leathery, grey skin. However, juveniles are born completely bold and develop their fur, feathers and colourings when they mature.

Most Rhiswanozebtahs are found across South Africa, although some have been known to inhabit the deepest rainforests of Venezuela. Amazingly, Rhiswanozebtahs like to burrow and therefore make their homes underground. They use their Rhino tusk to gouge the sun-baked soil and tunnel deep down, to create soil cocoons to sleep in. Some have been known to sleep in trees, but only the largest Kapok branches can support their enormous weight.

All Rhiswanozebtahs are carnivores and only eat meat. Interestingly, their favourite prey is the Springbok antelope, which they descend on from great heights and then wrestle to the ground. They have also been known to devour many smaller mammals such as African Wild Cats and aardvarks. Furthermore, many will guzzle gallons of water a day and sadly, these creatures can cause huge water shortages during the dry season.

As well as being the largest flying animal in the world, the Rhiswanozebtah is also the most talented. The majority can use their vocal cords to create the most beautiful morning chorus as the sun rises. This is with the exception of the young males. Their voices do not develop until they are 15 years old and some explorers have reported that their calls are high-pitched, squeaky and very unpleasant to listen to. In addition to this, and despite their size, all Rhiswanozebtahs are tremendously agile. They can stand on one leg for long stretches of time, roll and flip whilst running or flying and can balance on narrow branches and cliff edges when surveying for prey.

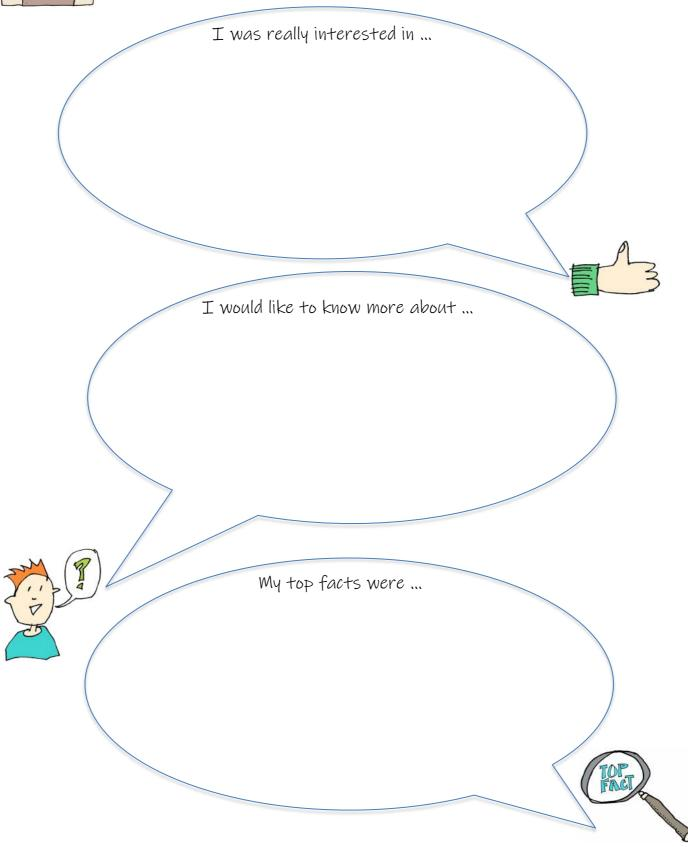
For many years, scientists have been secretly tracking the Rhiswanozebtahs in the wild and now know that there are only approximately 625 roaming the savannahs and nesting in rainforests. Amazingly, however, there have been rare sightings in other parts of the world, so just maybe, the Rhiswanozebtah will be spotted in a neighbourhood near you in the not-so-distant future.

© Maria Richards 2020



Interests, Questions and Favourites

Now you have found out more about the Rhiswanozebtah, what are your thoughts about this animal?



Let's Explore the Words!



Go back through the text and underline any words you don't know the meaning of. Can you find out? Ask an adult, use a dictionary or try using Google.

If you've managed to discover the meaning of any of the words you underlined, list them here. Come back to them at the end of this workbook and see if you still remember them.

We're going to investigate some of the words from the text together.

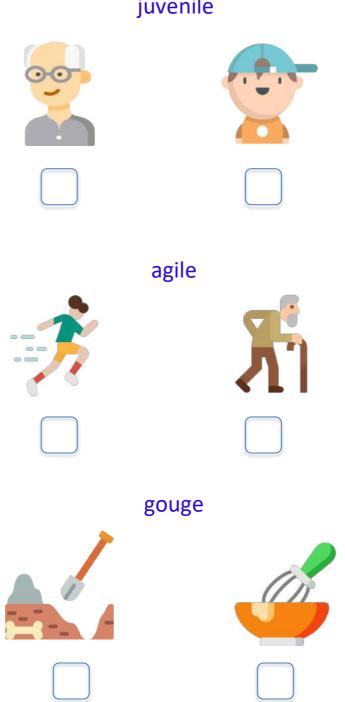
Word:	Definition:
juveniles	Anything young e.g. animals, humans, plants
prominent	Something that stands out and can be seen easily
inhabit	To live somewhere
gouge	To make a rough hole in something
agile	Moving quickly and easily
surveying	Looking out for something
prey	An animal that is hunted by another animal

Example/Non-example



★ Using the definitions above, look at the pictures and tick the one that shows an example of the word.

juvenile





Fill the gaps

- **★** Fill in the gap below with the correct word from our list to finish the sentence.
- * The scales on a giant lion snake act as a warning to hunters and are very _______.
 Cheetahs stalk a range of ______ when they hunt.
 Many Polar bears _____ the North Pole, along with seals.
 Beavers tend to _____ holes into logs to keep
- Beavers tend to ______ holes into logs to keep their teeth sharp.



Review Learning

★ What can you remember? <u>Underline</u> the correct definition of the words below.

Does **inhabit** mean 'to live somewhere' or 'to walk through something'?

Does **prominent** mean to 'be seen' or to 'stand out clearly'?

Does **surveying** mean 'to look around for something' or 'to glide along quietly'?

Does being juvenile mean 'being a human' or 'being young'?

Let's think about the text a little more



We're going to answer some comprehension questions about The Rhiswanozebtah.

- 1. What are the four distinct animals that make up the Rhiswanozebtah?
- 2. The Rhiswanozebtah likes to sleep in patches of grass. Is that statement TRUE or FALSE? Circle the answer.



3. What evidence is there to suggest that the Rhiswanozebtah is agile?

- 4. Find and copy a word that is closest in meaning to unlikable.
- 5. The text refers to areas the Rhiswanozebtah inhabits. What are they?

6. Look at the table below. Tick the food that the Rhiswanozebtah would eat.

	Would eat	Wouldn't eat
Rabbits		
Cauliflower		
Leaves		
Snakes		
Water buffalo		

7. Why might the Rhiswanozebtah be so rare?
8. Which section of the text tells you about what the Rhiswanozebtah can do? Write the opening sentences of that section below:

9. Give two ways in which the Rhiswanozebtah could be a nuisance.
10. At the end of the text it states:
Amazingly however, there have been rare sightings in other parts of the world, so just maybe, the Rhiswanozebtah will be spotted in a neighbourhood near you in the not-so-distant future.
What might happen if a Rhiswanozebtah did make its home near to where you live? List the things that you might witness as a result of this new creature moving in. Consider all the facts about how it behaves.



Brackets (which always come in pairs) are used to separate off additional information that would interrupt the flow of a sentence or cause confusion if commas were used instead. The information in the brackets is not essential to the meaning of the original sentence.

Here are some examples:

- 1. The Rhiswanozebtah (a very strange creature) likes to live in rainforests.
- 2. The explorers (who have recently returned from Mongolia) are setting off on a new safari tomorrow.



★ Complete the sentences below by adding in some additional information about Rhiswanozebtahs.

The skin of a Rhiswanozebta	h is covered in feathers
(which are) and fur.
Rhiswanozebtahs live in diffe	erent places (like
) and tend to live alone.
Many young Rhiswanozebta	ahs (aged) can travel
vast distances.	



Let's do some Sentence Imitation



- **★** Try using some sentence patterns from the Rhiswanozebtah report and create new sentences using the same structure.
- **1. Adverb starters to engage the reader.** These can be used when you want to give your reader a really juicy fact:

Amazingly, Rhiswanozebtahs like to burrow and, therefore, make their homes underground.

You can also use these to start your sentence:

- ★ Interestingly,
- * Surprisingly,
- * Weirdly,
- * Intriguingly,
- **★** Unusually,
- * Astoundingly

★ Invent some more really juicy facts about the Rhiswanozebtah and start them with an adverb to engage. Be as creative as you like with your inventions. For example:

Weirdly, Rhiswanozebtahs will sleep with one eye open.

3		

2. Additionally plus a fact.

You can add on facts by using sentence signposts that signal addition: for example, additionally, in addition to, also, furthermore and moreover.

Rhiswanozebtahs are large. Additionally, their skin tends to be covered in feathers but, as they get older, the zebra stripes become more prominent.



Add to these sentences by inventing some new facts about the Rhiswanozebtah.

nozebtahs sleep underground. I	
nozebtahs can run at a speed o	
•	f 30 miles pe
•	f 30 miles pe
ne Rhiswanozebtah and then add on	
ŀ	Now try some of your own. Invent a he Rhiswanozebtah and then add on he add-on sentence signposts above.



Write Away!

Now let's explore your writing! Before we start, let's do some warming up, so we're ready to write really good information.

The Sentence Starter Game

★ First, pick a subject from the boxes below. Colour in the box (to show what you've chosen).

Unicorns	Giants	Mermaids	Vampires	Dragons
Fairies	Robots	Teachers	Ghosts	Trolls

All the sentence starters below use language that you would often find in an information text.

	new subject		sentences,	using	invented	Tacts	about	your
Th	e first thing	to say	about					
_								_
_								
In	addition to .							
_								_

The most extraordinary thing about
It is a little known fact that
Normally,
You may not know but
Surprisingly,

Your Turn!



Now it's your turn to be an author and write an information text. Let's take a look at the 'Appearance' section of the Rhiswanozebtah text. This shows us what it looks like.

Rhiswanozebtahs, although uncommon, are easy to identify, as they are a mixture of four distinct animals. They have the head of a rhino, the body of a swan and zebra and the tail of a cheetah. They have a wingspan of 2.8 metres and can grow to over 5 metres in length, which means they are the largest flying creatures since Pterodactyl dinosaurs. Additionally, their skin tends to be covered in feathers but as they get older, the zebra stripes become more prominent. Their tails are covered in fur and their heads are covered in leathery, grey skin. However, juveniles are born completely bold and develop their fur, feathers and colourings when they mature.

★ Rewrite this paragraph so that it provides information about this Blue-headed iguana:



Using the ideas & sentence patterns from the paragraph above, try out your new appearance ideas. You should be able to write in facts to replace the ones in blue below.

★ Follow this pattern: Start by introducing the creature and why it's easy to identify

Rhiswanozebtahs, although uncommon, are easy to identify, as they are a mixture of four distinct animals.

Blue-Headed Iguanas
Next, describe what they look like in detail using the model paragraph below to help you. Try to add on some extra information using a clause like this: which means (These are known as relative clauses because they help you relate the information.)
They have the head of a rhino, the body of a swan and zebra and the tail of a cheetah. Furthermore, their wingspan reaches 2.8 metres and they can grow to over 5 metres in length, which means they are the largest flying creatures since Pterodacty dinosaurs.
They have

Additionally, their skin tends to be covered in feathers but as they get older, the zebra stripes become more prominent. Their tails are covered in fur and their heads are covered in leathery, grey skin.
Additionally,
Finally, give some contrasting information using 'however.'
Mature Rhiswanozebtahs are famous for their thick fur. However, juveniles are born completely bold and develop their fur, feathers and colourings when they mature.

Now, add on some further information about how they look.



What other rare, not yet discovered, creature could you write about?

★ First, let's create a new animal to explore. If you have access to the Internet, type this into Google:



https://www.switchzoo.com

Here, you can create your own creature by blending zoo animals together. Print off your animal and stick it below. <u>OR</u> you can create your creature yourself. Simply draw into the box below to design a new animal that you might find on land or in the sea.



Get Planning!

★ Use the boxed-up planner to plan your facts. It has the same structure as my text. Make notes or draw pictures.

Name of animal	•
What is it? Introduce the animal	•
Appearance What does it look like?	•
Habitat Where does it live?	•
Diet What does it eat?	•
Talents What can it do?	•
Fascinating fact	•



Are you ready to present your research and write your information text? Then write it, read it and check it! See you at the end!



Well done! Now that you have a written your information, why not publish it? Below are some simple instructions for making a mini- book from a piece of A4 paper.



If you have access to the Internet, type this into Google:

https://cutt.ly/QtvAkwq

Here, you can watch a mini-book being made and follow the instructions.

Or try this:

1. One sheet of white paper. 2. Fold in half lengthwise. Also known 12" X 18" is a good size to use. as a "Hotdog Fold". 5. Now you have a very small folded 4. Fold in half again. 3. Fold in half again. sheet of paper. But it isn't a book yet. 6. Unfold everything. Now it is a big sheet of 7. Fold in half in the middle- this time a "Hamburger Fold". paper with lots of fold lines. Make a mark with your pencil in the center of the folded sheet. Take your scissors and cut from the folded edge to the center dot. Stop cutting at the dot! 8. Unfold your sheet of paper. It should look 9. Push folded edges towards center allowing the slit to open like this with an open slit in the middle. Fold up into a diamond shape. it in half length-wise again. (Hotdog Fold.) 12. Be sure to go over the creases 10. Keep pushing edges together until 11. Fold one edge toward slit and to make them sharp. Now you diamond becomes a slit again, the opposite slit toward folded edge. have a small six-page book! perpendicular to folded edges.


How to Make a Six-Page Book With One Sheet of Paper!

© 2012 Book-making Activity for *Tell Me About Your Day Today* created by Lauren Stringer, www.laurenstringer.com

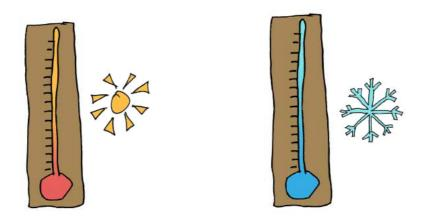
Make your book and illustrate it - enjoy!



We've reached the end of our adventure and I hope you've had fun!



I would rate my journey through this booklet (tick hot or cold):





This workbook has helped me learn ...

© Maria Richards for Talk for Writing.

Maria Richards, former teacher and National Strategy Literacy Consultant, now works with Talk for Writing to help schools develop the approach.

Template design by Maria Richards
Edited by Julia Strong
Prepared for online distribution by Nick Batty

To find out more about Talk for Writing, visit www.talk4writing.com.

Thanks to Lauren Stringer, the creators of Switchzoo.com and all the authors of graphics from Flaticon.com, including Freepix, Smashicons, and Becris and Valeria from Pexels.com, for sharing their content.

Thanks to Jon Ralphs for the cartoons: jonralphs.com

Sharing this resource and copyright information

This resource is subject to copyright. All materials herein, texts, template and supporting resources are copyright to Maria Richards & Talk for Writing. They are to be used to support children/staff/parents in home and school learning only and are not for commercial gain. Sharing the web link/URL to where this booklet sits on the Talk for Writing website with colleagues and parents is encouraged, but no part of this publication should be re-uploaded elsewhere online, reproduced or altered without permission.

